





Summary

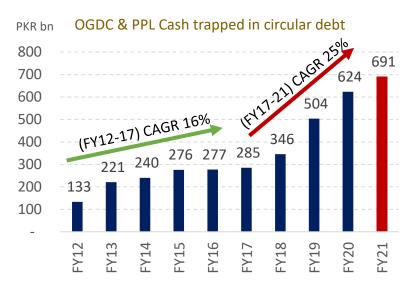
- Recently, the Advisor to Prime Minister on Finance and Revenue stated that listed state owned E&Ps can reduce their circular debt by declaring large dividends, use the dividend payable to the GoP to offset its receivables and stop charging penal interest on their circular debt stock.
- This proposal is slightly different from the previous proposals, which would have required an injection / fiscal cost of PKR
 117bn based on Sep-21 accounts of the E&P companies.
- The proposal means that the government is not willing to incur any fiscal cost, local E&Ps would not get any liquidity injection and would in fact have to use their cash balances to pay dividends to private sector shareholders. On the flipside, the listed state-owned E&Ps are more interested in further beefing up their cash reserves, which are up by PKR 62bn since FY18.
- Any large dividends from E&P companies would be contingent upon either E&P companies setting aside their
 conservative mindset or the GoP agreeing to incur a fiscal cost through a cash injection. We believe the latter will be a
 better approach.
- OGDC's and PPL's overdue receivables stood at PKR 589bn as of Sep 30, 2021. For OGDC, an additional PKR 131bn are stuck in quasi GoP TFCs and related accrued markup. This takes the total stock of E&Ps circular debt to PKR 720bn, equivalent to 46% of the total asset base of these companies.

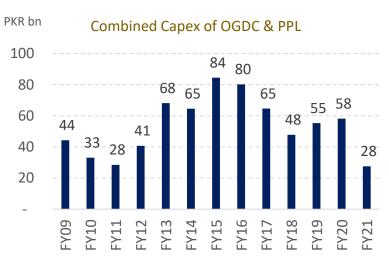


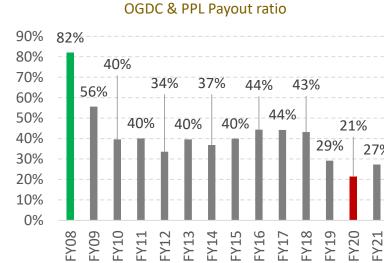


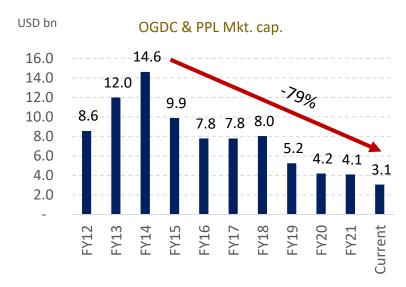
Circular debt burden on E&P companies has worsened since FY18

- The circular debt situation for OGDC & PPL has worsened even more since FY18. Average annual accumulation of overdue receivables for OGDC and PPL stood at ~PKR 108bn during FY18-21, versus an average of ~PKR 11bn in the previous years.
- Resultantly, both OGDC and PPL have reduced their dividend payouts despite rising profits. The combined payout ratio has come down from 44% in FY17 to 27% in FY21.
- Furthermore, the situation has also affected the capital expenditure plans of both companies, with combined capex declining from PKR 85bn in FY15 to PKR 28bn in FY21.
- The situation also adversely impacted the stocks' price performance and the market capitalization of both the companies has come down to USD 3.1bn, compared to USD 14.6 bn at the end of FY14.







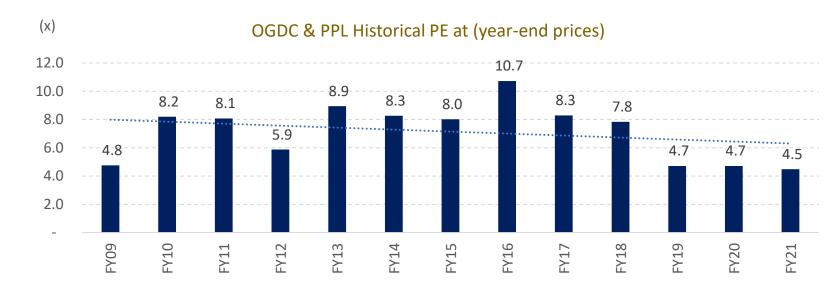




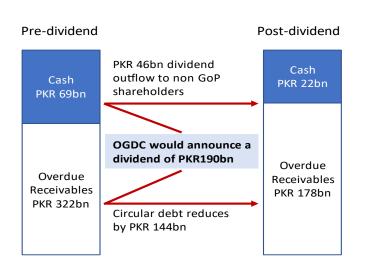


Government is finally showing some interest in resolving E&Ps circular debt

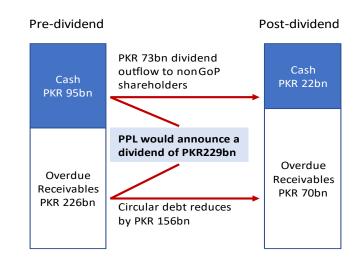
- Recently, the Advisor to Prime Minister on Finance and Revenue stated that state owned E&Ps can reduce their circular debt by declaring large dividends, use the dividend payable to the GoP to offset their circular debt receivables and stop charging penal interest on their circular debt stock. He also hinted that the government could settle PKR 300-400bn or ~51-68% of E&Ps circular debt through this arrangement.
- This development is an evidence that the government is finally assigning some priority to gas related circular debt that hurts the E&P companies and is affecting their valuations. The listed, state-owned E&P companies are currently trading at 2.8x FY22 earnings which limits the government's capacity to use secondary offerings / GDRs as a source to finance fiscal deficit.
- To reduce circular debt by PKR 300bn through the above approach, E&P companies would have to announce a dividend of PKR 419bn. The cash balances with OGDC and PPL would reduce to PKR22bn each.



OGDC – potential flows as per Fin Min's plan



PPL – potential flows as per Fin Min's plan



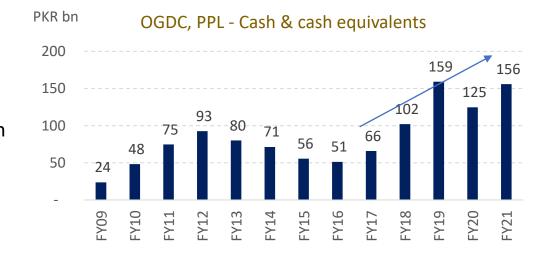




One-off dividend to settle PKR 300 - 400bn circular debt. What are the possibilities? P-00

- If we target a PKR 300bn reduction in circular debt, OGDC and PPL will have to declare a combined one time dividend of PKR 419bn (PKR 44/share for OGDC and PKR 84/share for PPL). We have prorated the split of PKR 300bn between OGDC and PPL, based on their existing cash balances and target post dividend cash balance of PKR 22bn each, corresponding to ~80% of their FY18-20 annual capex.
- OGDC's circular debt will come down by PKR 144bn or 45% whereas PPL's would fall by PKR 156bn or 59%.
- With the government's share of dividends being used to offset the circular debt, dividend outflow to private sector shareholders will be PKR 119bn combined (PKR 73bn for PPL and PKR 46bn for OGDC).
- Since this payout would substantially reduce cash balances of OGDC and PPL, hence, the conservative business approach of OGDC's and PPL's management would be a key stumbling block in this proposal going through. Its important to note here that OGDC and PPL have recently been stocking up cash on their balance sheets.
- There is also a strong likelihood that instead of single large dividend, E&Ps would be more comfortable in a staggered reduction, spread across a few years.

| Receivables of State-Owned E&Ps stuck in Circular Debt | | | | | | |
|--|------|-----|-------|--|--|--|
| (PKR bn) | OGDC | PPL | Total | | | |
| Overdue Receivables (Sep 30, 2021) | 190 | 229 | 419 | | | |
| Share of Dividend | | | | | | |
| GoP including PC | 144 | 156 | 300 | | | |
| Shareholders other than GoP | 46 | 73 | 119 | | | |
| Total dividend to be declared | 190 | 229 | 419 | | | |
| Actual dividend outflow (To private investors) | 46 | 73 | 119 | | | |
| E&Ps cash and cash equivalents (Sept 30, 2021) | 69 | 95 | 164 | | | |

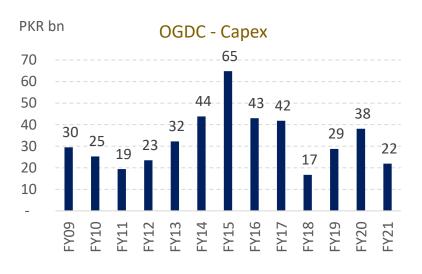


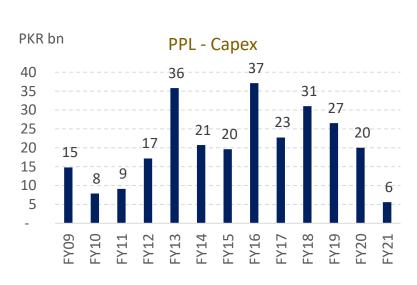


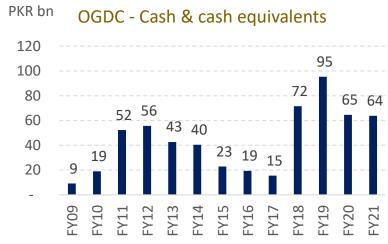


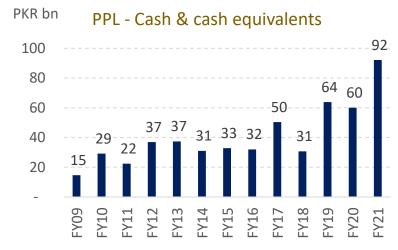
E&P companies have recently been building up cash buffers

- In last 5 years, amid significant reduction in payout and capex, OGDC's and PPL's cash and cash equivalents have increased significantly, suggesting that state owned E&Ps are more interested in building up their cash reserves.
- OGDC's capex has come down to PKR 22bn in FY21 from PKR 65bn in FY15 whereas its cash and cash equivalents reached PKR 64bn in FY21 as against PKR 23bn in FY15.
- Similarly, PPL's capex plunged to mere PKR 6bn during FY21 vs PKR 37bn in FY16. However, cash and cash equivalent increased to PKR 92bn in FY21 compared to PKR 32bn in FY16.













A better approach: PKR117bn net fiscal outlay can reduce circular debt by PKR 720bn

- The total asset base of the two listed state-owned Oil & Gas Exploration firms, OGDCL and PPL stood at PKR 1.5tn end of Sep-21 (June-21: PKR 1.4tn).
- Out of this, PKR 720bn or 46% is tied in circular debt (June-21: PKR 692bn, 45%), which is roughly 132% and 136% of yesterday's market capitalization of OGDCL and PPL respectively. Additionally, OGDC and PPL had cash balances of PKR 16 / PKR 35 per share as of Sep 30, 21 amounting to 20% and 47% of their yesterday's market capitalization.
- If the government pays off OGDC's and PPL's entire circular debt of PKR 720bn and instructs these entities to pay it out as cash dividends, the net fiscal outlay will likely be a mere PKR 117 billion.
- An ideal approach could be to announce a plan to clear this stock of circular debt in 3 annual tranches. This will help in share price discovery and allow the government to undertake the IMF mandated stake sale at attractive prices. Policy makers should look into this.

| Circular Dale & FRD-1 Dale and Charles | 0-11-04 | 00001 | DDI | Total |
|---|----------|-------|------|-------|
| Circular Debt & E&Ps' Balance Sheet Summary | | OGDCL | PPL | Total |
| Receivables of Listed E&Ps stuck in Circular De | | | | |
| PHCL TFCs + Accrued markup | PKR bn | 131 | 0 | 131 |
| Overdue Receivables | PKR bn | 322 | 266 | 589 |
| Total Assets | PKR bn | 991 | 558 | 1,548 |
| Assets trapped in Circular Debt | PKR bn | 453 | 266 | 720 |
| % of total Assets | | 46% | 48% | 46% |
| PKR/share | | 105 | 98 | |
| Share of Dividends assuming circular debt is cl | eared. | | | |
| and proceeds are paid out as dividends | <u> </u> | | | |
| Government of Pakistan including PC | PKR bn | 340 | 180 | 520 |
| Shareholders other than GoP | PKR bn | 113 | 87 | 200 |
| Total | PKR bn | 453 | 266 | 720 |
| Impact of taxes on Dividends | | | | |
| Government of Pakistan including PC | PKR bn | 17 | 13 | 30 |
| Shareholders other than GoP | PKR bn | (17) | (13) | (30) |
| Total | PKR bn | - | - | - |
| Net Flows | | | | |
| Government of Pakistan including PC | PKR bn | 357 | 193 | 550 |
| Shareholders other than GoP | PKR bn | 96 | 74 | 170 |
| Total | PKR bn | 453 | 266 | 720 |
| Fiscal Cost | PKR bn | 125 | 74 | 199 |
| Less: Additional Capacity created on PHCL | PKR bn | | | (82) |
| Net Fiscal Cost | PKR bn | | | 117 |

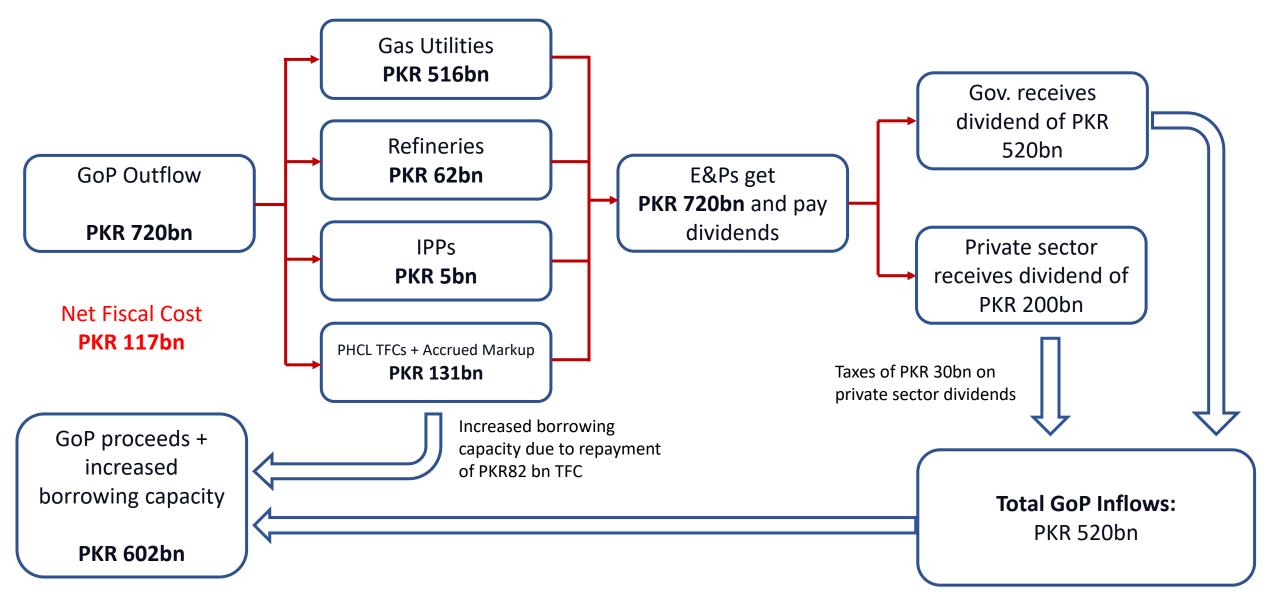
Source: Company Accounts, Akseer Research

PC - Privatization Commission





A better approach: Mapping fund flows for clearing the entire stock of circular debt of listed E&Ps







Can there be a permanent fix?

Utilizing distributable cashflows to arrest pileup of circular debt

- Assuming oil prices at USD 60/bbl, combined average annual operating cashflow of OGDC and PPL is likely to be ~PKR 244bn for FY22.
- Excluding PKR 80bn for capex (peak annual capex was PKR 84bn during FY15) and PKR 10bn for potential working capital, OGDC and PPL should have distributable cashflows of PKR 153bn annually. Out of this, GoP's share of dividends will be PKR 103bn per annum.
- Average annual accretion of circular debt (FY18-21) on the balance sheet of OGDC and PPL have been ~PKR 108bn per annum with average oil prices of USD 59/bbl.
- If the GoP allows E&P companies to offset the dividend payable to GoP with the circular debt receivables, E&P companies can potentially eliminate annual circular debt accretion, versus an annual average of PKR 108bn during FY18-21.

Managing OGDCL and PPL specific circular debt can lead to massive savings

- Reduction in circular debt by ~PKR 300bn would save PKR 36bn in interest on circular debt overdues assuming a penal interest rate of 12%.
- Substantial recovery in share prices of OGDC and PPL which will pave the way for privatization.





Disclosures and Disclaimer

This report has been prepared and marketed jointly by Akseer Research (Pvt) Limited and Alfa Adhi Securities (Pvt) Limited, hereinafter referred jointly as "JV" and is provided for information purposes only. Under no circumstances this is to be used or considered as an offer to sell or solicitation of any offer to buy. While reasonable care has been taken to ensure that the information contained therein is not untrue or misleading at the time of publication, we make no representation as to its accuracy or completeness and it should not be relied upon as such. From time to time, the JV and/or any of their officers or directors may, as permitted by applicable laws, have a position, or otherwise be interested in any transaction, in any securities directly or indirectly subject of this report is provided only for the information of professionals who are expected to make their own investment decisions without undue reliance on this report. Investments in capital markets are subject to market risk and the JV accepts no responsibility whatsoever for any direct or indirect consequential loss arising from any use of this report or its contents. In particular, the report takes no account of the investment objectives, financial situation and particular needs of investors, who should seek further professional advice or rely upon their own judgment and acumen before making any investment. The views expressed in this report are those of the JV's Research Department and do not necessarily reflect those of the JV or its directors. Akseer Research and Alfa Adhi Securities as firms may have business relationships, including investment—banking relationships, with the companies referred to in this report. The JV or any of their officers, directors, principals, employees, associates, close relatives may act as a market maker in the securities of the companies mentioned in this report, may have a financial interest in the securities of these companies to an amount exceeding 1% of the value of the securities of these companies, may s

All rights reserved by the JV. This report or any portion hereof may not be reproduced, distributed or published by any person for any purpose whatsoever. Nor can it be sent to a third party without prior consent of the JV. Action could be taken for unauthorized reproduction, distribution or publication.

Valuation Methodology

To arrive at our 12-months Price Target, the JV uses different valuation methods which include: 1). DCF methodology, 2). Relative valuation methodology, and 3). Asset-based valuation methodology.

Ratings Criteria

JV employs a three-tier ratings system to rate a stock, as mentioned below, which is based upon the level of expected return for a specific stock. The rating is based on the following with time horizon of 12-months.

Rating Expected Total Return

Buy Greater than or equal to +15%

Hold Between -5% and +15%
Sell Less than or equal to -5%

Ratings are updated to account for any development impacting the economy/sector/company, changes in analysts' assumptions or a combination of these factors.

Research Dissemination Policy

The JV endeavors to make all reasonable efforts to disseminate research to all eligible clients in a timely manner through either physical or electronic distribution such as email, fax mail etc.

Analyst Certification

The research analyst, denoted by 'AC' on the cover of this report, has also been involved in the preparation of this report, and is a member of the JV's Equity Research Team. The analyst certifies that (1) the views expressed in this report accurately reflect his/her personal views and (2) no part of his/her compensation was, is or will be directly or indirectly related to the specific recommendations or views expressed in this report.

Contact Details

Akseer Research (Pvt) Limited

1st Floor, Shaheen Chambers, KCHS block 7 & 8, off. Shahrah-e-Faisal

T: +92-21-34320359-60

E: info@akseerresearch.com

Alfa Adhi Securities (Pvt) Limited

3rd Floor, Shaheen Chambers, A-4 Central Commercial Area, KCH Society, Block 7 & 8, Near Virtual University, Karachi

T: +92-21-38694242

E: info@alfaadhi.net